ASSEMBLY INSTRUCTIONS FOR CLASSIC MONO

RECOMMENDED FIXING DISTANCES

1M BENCH - 840MM BETWEEN UPRIGHTS
1.5M BENCH - 650MM BETWEEN UPRIGHTS
2M BENCH - 900MM BETWEEN UPRIGHTS
3M BENCH - 900MM BETWEEN UPRIGHTS
- 900MM BETWEEN UPRIGHTS

PLEASE NOTE

NO SEAT SLATS SHOULD BE UNSUPPORTED FOR MORE THAN 900MM

LEGS/WALL BRACKETS INCLUDED WITH BENCH

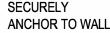
1M BENCH - 2No.

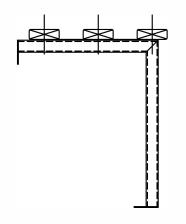
1.5M BENCH - 3No.

2M BENCH - 3No.

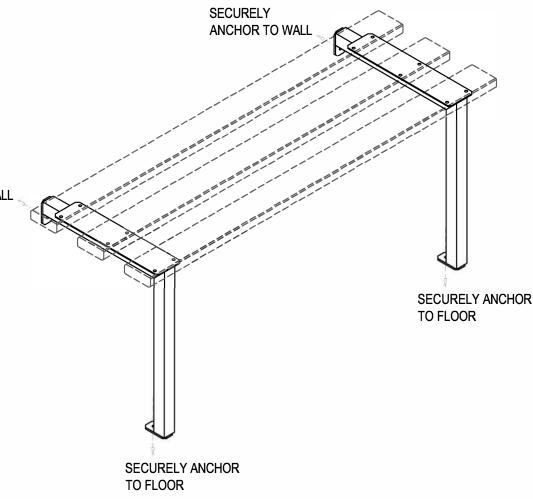
2.5M BENCH - 4No.

3M BENCH - 4No.





PLEASE ENSURE CENTRE OF SLATS LINE UP WITH PRE-DRILLED HOLES AS INDICATED TO LEFT





No unauthorised disclosure, reproduction or manufacture of details or product permitted without prior written consent.